Cardinal Newman Catholic School Holy Cross Catholic Multi Academy Company

YEAR 8

Autumn Assessments 2023



Name:



"Knowledge through the light of faith"



Assessment Booklet Introduction

Dear Parents/Carers and Students

Re: Autumn Assessments

This year we will administer three assessment seasons within the school year. One at the end of the Autumn term, the end of the Spring term and the final assessment season is towards the end of the Summer term. These assessments will be used by teachers to identify strengths and any areas where more support may be needed.

The results of these assessments will be shared with students and parents in a progress review report at the end of the term. Students will receive a report which details the percentage outcome from each assessment alongside the average percentage outcome for the class. This will enable parents to assess progress alongside the average outcome for the class and to see if your child is progressing at the expected standard for the group following the learning covered. More information will be provided alongside the assessment outcome results later in the term.

We want students to have the opportunity to be fully prepared for their assessments and have organised this booklet to help support revision and organisation of time. The Autumn Assessments will begin on <u>Monday</u> <u>20th November until Friday 1st December 2023</u>. Teachers will advise students on how to use this booklet in lessons. It can also be used to help students study at home to help remember and recall information. As such, it is vitally important that students bring this booklet into school every day to use in lessons as well as home.

We recognise that sometimes assessment season can cause some students to feel anxious or stressed. If you have any concerns or worries please contact the Head of Year via the school telephone or email below.

We want this to be a positive experience that supports and develops the skills and resilience in preparation for future examinations. If you need any further support, guidance or information please do not hesitate in contacting us.

Yours faithfully

Mr J McLintock Head of Year 8

Email: Joseph.Mclintock@cncs.school

& & Conner

Ms E O'Connor Headteacher

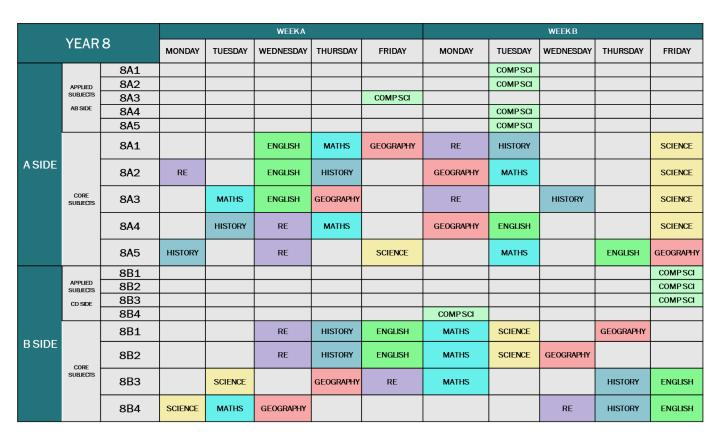
Email: Emma.French@cncs.school



2

Timetable

Step One: Circle your assessments



Step Two: Using your school timetable and assessment timetable, create your assessment schedule below:

Date (e.g. Mon 14 th March)	Period E.g. P2	Assessment E.g. English	Topic E.g. Transactional Writing
English			
Maths			
Science			
RE			
Geography			
History			
Computer Science			

Assessment Booklet English

Additional Revision Tasks

Complete the AO1 and AO2 activities based on the extract below:

Mr. Jones, of the Manor Farm, had locked the hen-houses for the night, but was too drunk to remember to shut the pop-holes. With the ring of light from his lantern dancing from side to side, he lurched across the yard, kicked off his boots at the back door, drew himself a last glass of beer from the barrel in the scullery, and made his way up to bed, where Mrs. Jones was already snoring.

As soon as the light in the bedroom went out there was a stirring and a fluttering all through the farm buildings. Word had gone round during the day that old Major, the prize Middle White boar, had had a strange dream on the previous night and wished to communicate it to the other animals. It had been agreed that they should all meet in the big barn as soon as Mr. Jones was safely out of the way. Old Major (so he was always called, though the name under which he had been exhibited was Willingdon Beauty) was so highly regarded on the farm that everyone was quite ready to lose an hour's sleep in order to hear what he had to say.

At one end of the big barn, on a sort of raised platform, Major was already ensconced on his bed of straw, under a lantern which hung from a beam. He was twelve years old and had lately grown rather stout, but he was still a majestic-looking pig, with a wise and benevolent appearance in spite of the fact that his tushes had never been cut.

Revision Tasks
Read the short extract and complete the AO1 style question
☐ What is the name of the farm? (1 mark)
☐ Why does Mr Jones forget to shut the pop-holes? (1 mark)
☐ What is Mrs Jones doing? (1 mark)
☐ What happened to Old Major the previous night? (1 mark)
☐ What other name foes Old Major have? (1 mark)
·

Re-read the short extract and complete the AO2 style question AO2 Practice (5 marks) How does the writer present the Old Major in the extract? Use 3-4 references (evidence) from the text to justify your ideas. PETER Reminder Point Evidence Technique Explanation Reader Model Firstly, Old Major is presented as a respected character by the other animals shown through the phrase "highly regarded" the adverb "highly" suggests how well-respected he is above the other animals which would make the reader think he is a

leader or role model to the others.

Writing Frame Reminder

Firstly, Old Major is presented as _____ this is shown in the line " the (word class/device) suggests ____

which would make the reader feel _____ (x3-4)

Revision Task AO6 SPaG Revision

- Write 3 examples of an exclamatory sentence about a Mr Jones
- Write a short conversation between Old Major and Napoleon using speech marks
- Write 2 examples of sentences using the apostrophe of possession about Old Major
- ☐ Write 2 examples of questions you could ask about Mr Jones
- Write a description of the farm using commas for listing

R	ev	isi	on	Tas	k
.,	~	131	~		•

Subject Terminology

- Create revision flash cards to learn the key terms
- Get someone to quiz you on the definitions.

Assessment Booklet English

What am I being assessed on?

In your exam, you will be asked to answer 3 questions about an extract from Animal Farm. You will also be tested on your punctuation skills through a 5 mark SPaG check exercise.

Readin	g section
	10 minutes reading the text
	30 minutes to answer the questions
Writing	<u>Section</u>
п	5 minutes demonstrating your SPaG skills

What revision material should I revise from?

	· ·		
VALL	Chair	Id rol	HCO .
TOU :	siiou	ld rev	13C .

- ☐ Plot Summary
- ☐ Characters (Napoleon, Snowball, Boxer, Squealer, Old Major, Clover, Moses, Mollie & Benjamin)
- ☐ Themes (Class, equality, inequality, power & control)

Revision Tasks: Plot, Character and Theme

- ✓ Create revision mind-map of the plot
- ✓ Create a revision mind-map of the characters and get someone to test you
- ✓ Create a revision mind-map of the themes and get someone to test you

- ✓ Quizzing: create a mini text or quiz on a topic with a friend and swap
- ✓ Graphic organisers: are a handy vehicle to get students reconstructing their revision topics, making meaningful links and connections
- Example Questions: test yourself on the skills by practicing example questions
- ✓ Mindmaps: A mind map is a diagram used to visually organize information. A mind map is hierarchical and shows relationships among pieces of the whole.
- ✓ Flashcards: to write keywords or notes on cards and test yourself on the meaning

Assessment Booklet Maths

What am I being assessed on?

45-Minute Non Calculator Assessment

All content covered since September 2023 including basic numeracy

Basic Numeracy

- Four ops inc negatives
- Squares and Primes
- Factors Multiples and Primes
- HCF/LCM



Ratio

- Simplify
- Express as a fraction
- Divide in a given ratio

Fractions

- Four operations
- Improper Fractions
- Fraction of amount

Algebra

- Collect like terms
- Substitute
- Expand and simplify
- Factorise

What revision material should I revise from?

- Use your exercise books to review the lessons you have had since September.
- Login to Mathswatch. It has helpful videos and questions on every topic you might be tested on. Ask your teacher to reset your password if you have forgotten your login details! Unless you've reset them, your password and username will both be pnumber@cncs e.g p1234@cncs

How can I revise?

- •Your class teacher will complete some revision lessons with you ahead of the assessment.
- You can look back at old lessons in your books
- Make posters and revision cards about key methods and facts e.g method for expanding brackets or how to convert from a mixed number to an improper fraction.
- Complete the practice questions in this booklet.
- Watch videos and complete tasks on Mathswatch.
- Check other revision sources on the internet. For example, BBC Bitesize and CorbettMaths have helpful guides and exercises.



Bitesize

Assessment Booklet Maths



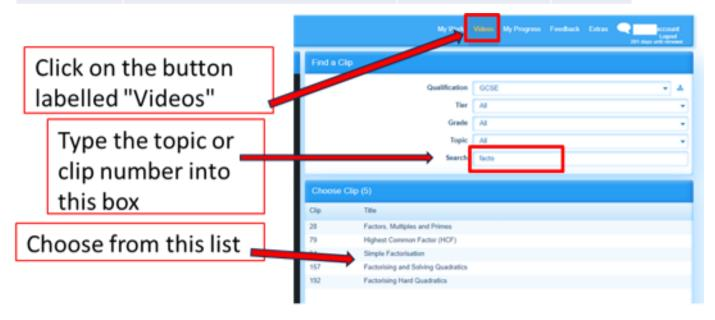
Additional Revision Tasks

Revision Checklist:

Login into mathswatch and search for the topics listed below. Give yourself a rating Red/Amber/Green. If you still need help, watch the video that goes with each task to see worked examples of each topic

The list below is not exhaustive, other topics you have covered this year can appear

Topic	Skill	Mathswatch Clip	RAG
Numeracy	Four Operations Factors Primes and Multiples HCF/LCM	17-20 28 79,80	
Fractions	Four Operations inc Mixed Numbers Fraction of amounts	71-74	
Ratio	Simplify and Convert Divide in a given ratio Recipes	38 106 39	
Algebra	Collect Like terms Expand and Simplify Factorise Expand Double (set 1 and 2)	7 134 94 134b	



Assessment Booklet Science

What am I being assessed on?

Biology

- Male and female reproductive system
- Menstrual cycle
- Pregnancy and birth
- Parts of a flower

Chemistry

- Complete and incomplete combustion
- Formation of crude oil
- Greenhouse gases
- Carbon cycle

Physics

- Transverse and longitudinal waves
- Sound
- Electromagnetic waves

What revision material should I revise from?

https://senecalearning.com/en-GB/

https://www.bbc.co.uk/bitesize/subjects/zrkw2hv (AQA exam

board)

https://www.freesciencelessons.co.uk/

- ✓ Make flash cards
- ✓ Write your own quiz questions
- ✓ Make a poster
- ✓ Teach someone at home about a topic
- ✓ Complete questions on Seneca
- ✓ Watch videos using the links above
- ✓ Test yourself using your revision resources

Assessment Booklet Science

Additional Revision Tasks

Biology

- Identify the parts of the male and female reproductive system
- 2. Describe the process of pregnancy and birth
- 3. Identify what happens in the menstrual cycle
- 4. Draw a labelled diagram of a flower

Use the link to help you find out more information:

https://www.bbc.co.uk/bitesize/topics/zybbkqt

Chemistry

- 1. Write the equation for complete and incomplete equation.
- 2. Make a list of fossil fuels and how it affects the increase of carbon dioxide.
- 3. Draw a diagram to show how does greenhouse gases affect the temperatures of Earth?

https://www.bbc.co.uk/bitesize/guides/zxy4xfr/revision/1

4. Draw the carbon cycle and label them: Use the link to help youhttps://www.bbc.co.uk/bitesize/guides/zwt482p/revision/3

Physics

- Draw a wave and label wavelength, amplitude, peak and trough
- 2. Draw the wave form of the electromagnetic spectrum and label the waves
- 3. Give uses of electromagnetic waves
- 4. Compare the differences between transverse and longitudinal waves

Assessment Booklet Religious Education

What am I being assessed on?

Sikhism

5 Ks

Mool Mantra

Gurdwara

Guru Nanak

Khanda



What revision material should I revise from?

You should use the following resources uploaded to class charts and Teams to revise:

- Sikhism revision sheet
- Sikhism knowledge organiser
- Sikhism key words
- Sikhism PLC

The second of the second design of the second of the secon

- ✓ Complete your knowledge organiser
- ✓ Highlight key points on your revision sheet
- ✓ Create revision flash cards using the content on your revision sheet
- ✓ Create a spider diagram using the content. Include pictures and images to keep it visual.
- ✓ Learn/Test yourself using your revision resources

Assessment Booklet Religious Education

Additional Revision Tasks

Key terminology: Test yourself

Sikhs who have gone through the Amrit ceremony and made a full commitment to their faith. Khalsa Sikhs wear the 5 K's The food hall in the Gurdwara where Sikhs will eat after a service and perform charity to others. A drink mixture of sugar and water drunk at an Amrit ceremony which enables Sikhs to become Khalsa Sikhs The Sikh holy book, a collection of sayings and teachings from previous Guru's Cotton underwear to wear as a reminder of the commitment to purity A monotheistic religion...one God...religion that began in the Punjab A chant prayer outlining Sikh beliefs about God. The Mool Mantra A cast iron bracelet worn by Khalsa Sikh's ... a 5K A sword or small dagger...a 5K The symbol of the Sikh faith The Sikh place of worship Uncut hair...a 5k EXPANATIONS KEY WORDS PROPHETS **Guru Granth Sahib** Gurdwara Katchera Khanda Sikhism Mantra Khalsa Kirpan Kesh Kara

P.E.E paragraphs

Choose a topic from the list and write 1 x PEE paragraphs about it

- 5 K's
- Gurdwara
- Guru Nanak
- Mool Mantra

Challenge:

Create a B question on a topic of your choice and answer it using 2 x PEE

Eg; Describe two of the 5
Ks

Assessment Booklet Geography

Assessment Information – Crumbling Coasts: Geology, Processes, Landforms & The Effects Of Climate Change

<u>Key Revision Themes – Welcome To Geography</u> Geology

- Characteristics, features, distribution and formations of sedimentary, metamorphic and igneous rock across the United Kingdom.
- Reasons for locations of certain rock groups.

Waves

 Differences between constructive and destructive waves e.g., Erosion, wave height, the number of waves, backwash/swash etc.

Coastal Processes

- Erosion Hydraulic Action, Abrasion, Corrosion & Attrition.
- Weathering Biological, Chemical & Physical.
- Mass Movement Sliding, Slumping, Rock Fall.
- Transportation Saltation, Solution, Suspension
 & Traction (Plus Longshore Drift).
- · Deposition.

Coastal Landforms

• Formation of erosional landforms e.g., Cave, natural arch, stack and stump.

UK Coastlines

- Different coastal UK towns/cities.
- Human activities and features of UK coastlines.
- Positive/negative impacts of human's using the coastlines (social/economic/environmental)

Climate Change

- The causes and consequences of climate change.
- Impacts of sea level rise across the globe, with a focus on low-lying nations such as the Maldives and Kiribati.

Coastal Management

- Different types of hard (man-made) and soft (natural) engineering coastal defences.
- The costs and benefits of these defences upon the population and the environment.





Remember: Complete Educake Quizzes To Test Knowledge!

Assessment Booklet Geography

Structured Revision Tasks

AO1 – Key Term Practice

Hydraulic Action
Abrasion
Corrosion
Attrition

Biological Weathering Chemical Weathering

Freeze-Thaw Weathering Sliding – Mass Movement

Constructive Waves
Destructive Waves

Fetch

Longshore Drift

Traction

Suspension

Saltation

Deposition

Climate Change

Global Warming

Thermal Expansion


Population Displacement

Environmental Refugees

AO2 – Comprehensive Skills

- 1. List three types of coastal erosion (HACA) (3).
- **2. Describe** one difference between biological and chemical weathering (3).
- 3. Explain one way destructive waves can create a natural arch (3).
- **4. Describe** the UK distribution of sedimentary, metamorphic and igneous rock (3).
- **5.** Explain one reason for the distribution of igneous rock in the United Kingdom (3).
- 6. Describe one way humans negatively impact the coastlines of the United Kingdom (2).
- 7. List two types of waves (2).
- **8. Describe** the differences between saltation, solution, suspension and traction (4).
- **9.** Explain one environmental impact of sea level rise upon low-lying nations like Kiribati (3).
- **10. Suggest** two why sea levels will continue to rise in the future (4).

Extension Task – Research Time



Useful Video Resources

<u>Supporting Videos – Natural Disasters</u>

https://www.youtube.com/watch?v=Vp_S

3BDiR-I - The Rock Cycle

https://www.youtube.com/watch?v=TYQ-

-nTcNU8 - Coastal Processes

https://www.youtube.com/watch?v=4rgr

RPVrWJO - Coastal Landforms

https://www.youtube.com/watch?v=G4H

1N yXBiA - Climate Change

https://www.youtube.com/watch?v=mKo

ppdJ6H4c - Sea Level Rise In The Maldives

https://www.youtube.com/watch?v=hW9

EAkqu6aY - Sea Level Rise In Kiribati

https://www.youtube.com/watch?v=1ilC2

ODaWSY - Sea Level Rise

Assessment Booklet History

What am I being assessed on?

You will be assessed on the following topics, however all of this has been covered in class.

- Working conditions in the Industrial Revolution
- Public Health during the 19th Century (1800s)
- Changes/ progress made during the Industrial Revolution

What revision material should I revise from?

- https://kids.britannica.com/kids/article/Industrial-Revolution/353290
- https://www.bbc.co.uk/bitesize/topics/zxwxvcw/articles/zntn6
 v4
- https://www.ducksters.com/history/us 1800s/child labor inal revolution.php

Quizzing: create a mini text or quiz on a topic with a friend
and swap
Mind maps: A mind map is a diagram used to visually
organize information. A mind map is hierarchical and shows
relationships among pieces of the whole.
Flashcards: to write keywords or notes on cards and test
yourself on the meaning
Educake / Seneca: quiz yourself on Educake and Seneca

Assessment Booklet History

Additional Revision Tasks: complete the tasks below. What does it tell you about public health in the 19th century?

After another outbreak of Cholera in 1848 a Public Health Act was introduced. It said that:

- A National Board of Health was set up
- In towns where the death rate was very high. the government could force the local council to make public health improvements to water supply and sewerage and appoint a Medical Officer of Health
- 3. Local councils were encouraged to collect taxes for public health improvements if they had the support of local rate payers.
- 4. Councils were allowed to appoint Medical Officers of health to oversee public health





Unfortunately as Chadwick was quite argumentative, arrogant and rude, he had made many enemies and lacked complete support. Many councils refused to implement his ideas and the new National Board of Health closed down in 1854. Chadwick retired in 1854.

Underline the words which refer to Chadwick being ineffec

Underline the words which refer to this Act being ineffective

two Cholera more outbreaks in 1853 and 1863 the finally forced government follow Chadwick's councils recommendations in the Public Health Act of 1875.

Local councils forced Councils forced to provide clean water. public toilets drains proper and sewers

appoint a Medical and Officer of Health

More changes followed - a law against polluting rivers, a law to improve the quality of food sold in shops, a law to ensure new houses were built to clean, healthy standards.

Underline the words which refer to this Act being effective

Challenge

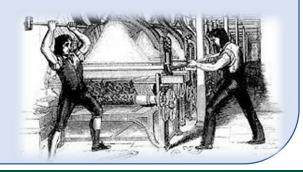


What does the image tell us about working conditions during the Industrial Revolution?



Artemis

Who were the Luddites? What did they do to improve conditions during the **Industrial Revolution?**



Assessment Booklet Computer Science

What am I being assessed on?

You will be assessed on the topics you have covered in lessons so far;

- The difference between data and information
- Social engineering including the different techniques
- Cyber-attack methods and their affects
- Malware and the different categories, their names and how they work
- System protection methods

What revision material should I revise from?

You can use your class books and work that has been completed in lesson, or, look at homework questions that have been done as these are a good indicator of the types of questions that will be in your assessment.

These websites will also be useful.

https://www.bbc.co.uk/bitesize/guides/znnny4j/revision/1 https://www.bbc.co.uk/bitesize/guides/zphqgdm/revision/2 https://www.bbc.co.uk/bitesize/guides/zj89dxs/revision/4

How can I revise?

You can read the materials you have and make notes, use the 'Read, Cover, Write' method to check your knowledge recall.

You could make flash cards or other revision materials such as mind-maps or spider-diagrams.